

PROCEDURE OF BIODIVERSITY INFORMATION SYSTEM

WEBSITE LINK - https://wbbis.wb.gov.in/

Click on the link to open home page -



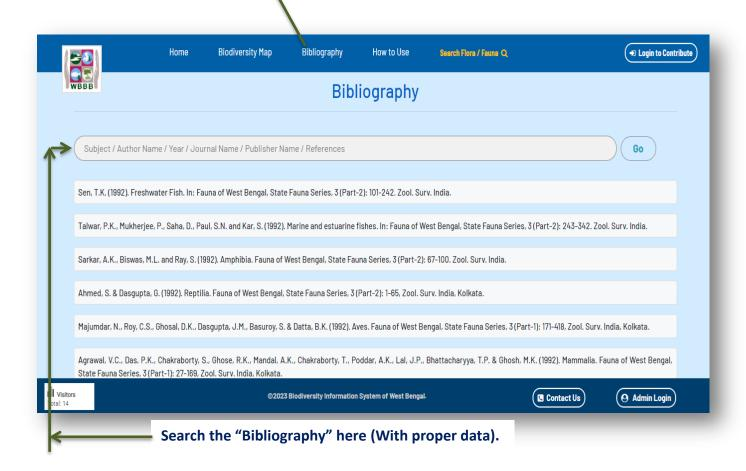
About the Portal

The first step in biodiversity conservation is documentation based on the available information. In spite of many tools and data source, information on biodiversity and related traditional knowledge remains difficult to access, as the data about biodiversity are either scattered in many databases or reside on paper or other media; not amenable for searching by the public. Digitization of data, creation of database and an information disseminating system may be the solution of this.

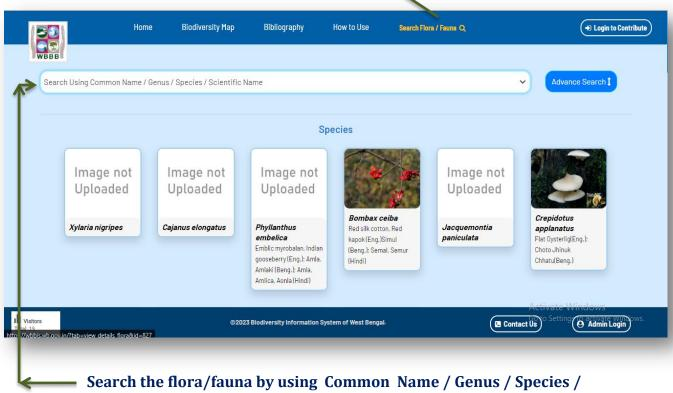
West Bengal Biodiversity Board has been trying to collect and collate the information related to biodiversity of the state for promoting conservation and sustainable use of biodiversity. A number of other experts/institutes are also involved in creation of such information.

It is the centralized Biodiversity Information System of the state, with the biodiversity related information arranged in a definite pattern and accessible to all the interested persons, as required, through a single digital platform.

➤ Click on the 'Bibliography' to search the Bibliography by Subject/Author's Name/ Year/Journal Name/Publisher Name/References -

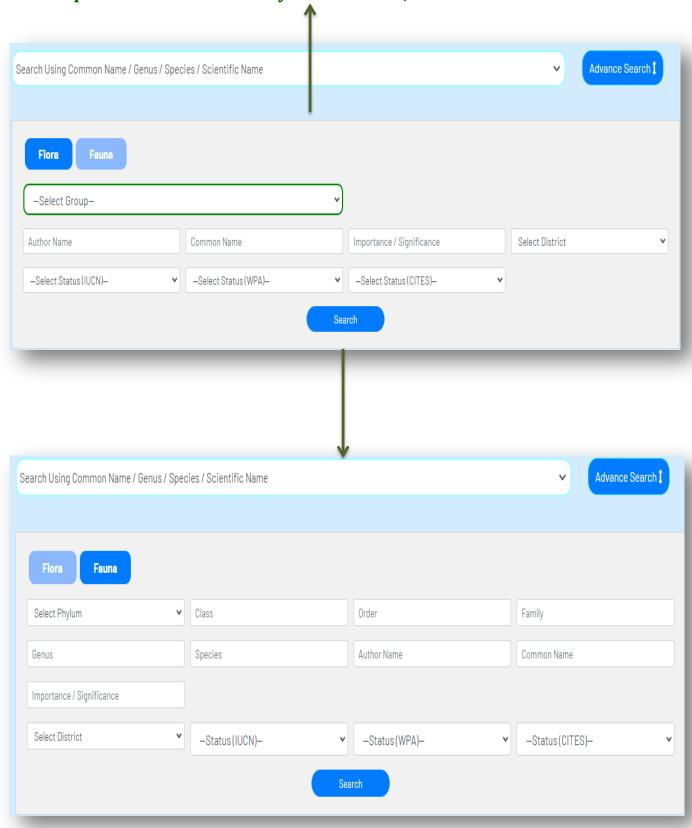


Click on the 'Search Flora/Fauna' for searching a particular species of West Bengal -

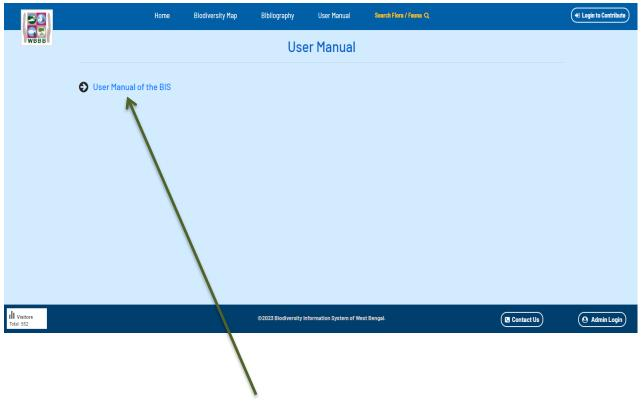


Search the flora/fauna by using Common Name / Genus / Species / Scientific Name.

For specific search such as --- Common Name/ Class/ Order/ Family/ Genus/ Species/ Author's Name/ Importance/ Significance, District/ Status - clicking on 'Advance search', then select Flora or Fauna, after that 'Select Group' in flora and 'Select Phylum' in Fauna, then click on the 'Search'.

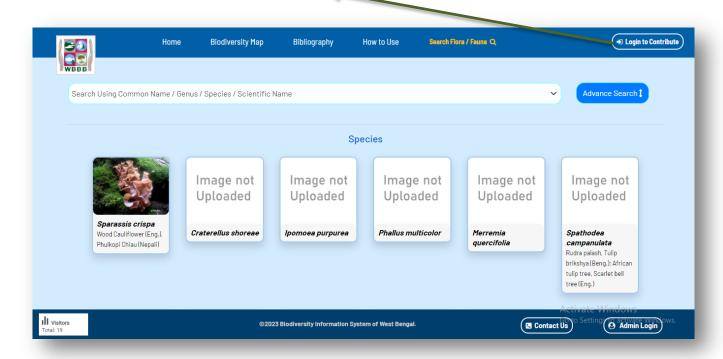


\blacktriangleright After clicking on "How to Use" menu this page will be open .



After clicking on this "User Manual of the BIS" link, it will be opened a pdf file where you can see all the Procedure of this Website.

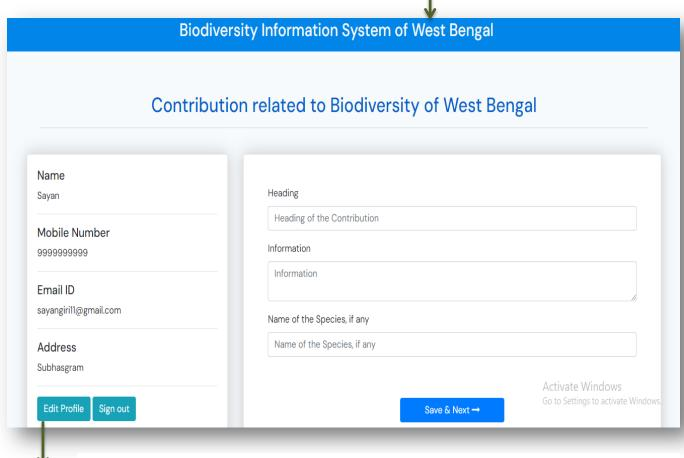
> To contribute any information related to Biodiversity of West Bengal (Common Name, Scientific Name, photo, Research paper, Characteristics of a species), click on the 'Login to Contribute'.



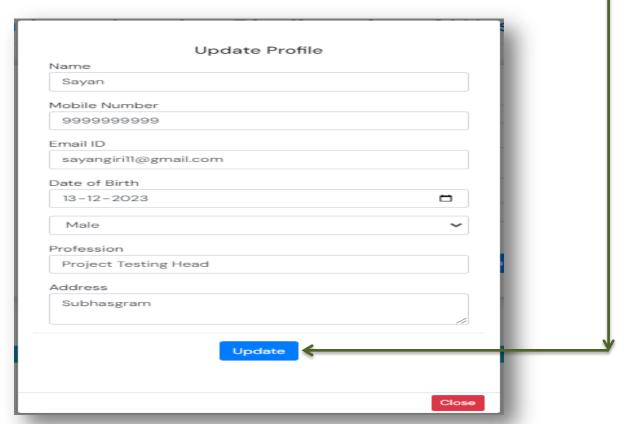
➤ For contribution firstly create an account by clicking on the 'Register' and fill up the required fields with personal details including valid Mail-id and password. After filling up the Registration page 'Sign in' with Mail-Id/Password/Captcha.

	Biodiversity Information System of West Bengal	
	Sign in	
	Email address	
	Password	
100	Write Captcha 50c955	
S SE	◆ ⊃ Sign In	
W 2/5	Don't have an account? Register	

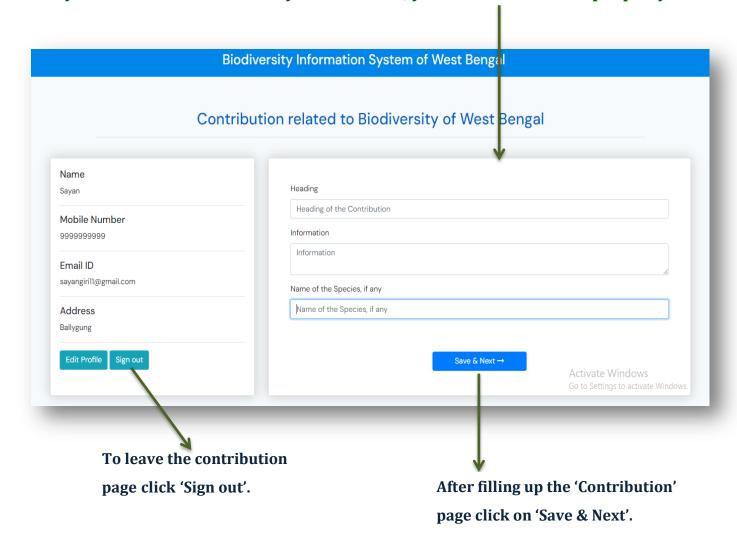
> After Sign in contribution page is opened.



If you want to edit your profile, please click on this "Edit Profile" button. After that it will be open a page, edit your profile on that page and click "Update" button.



> If you want to contribute any information, you can fill this form properly-



Biodiversity Information System of West Bengal Contribution related to Biodiversity of West Bengal Image & Pdf Upload Section				
After clicking on "Back and Exit to contribution page" the contributed information shown in the page.	To upload Pdf file click on 'Upload Pdf', After that click on 'Back and Exit to contribute page'	To upload image of species click of 'Upload Image'.		

> After clicking on "Back and Exit to contribution page" the contributed information shown in the page –

